PROBLEM: Record High Pricing, Record Long Lead-Times for Steel Bar Joists & All Engineered Wood (I-Joist, LVL, Glulam, Pin-Connected Trusses)

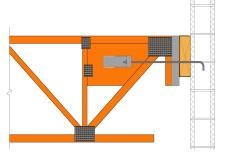
SOLUTION: G2 Metalworks' G2T[™] Commercial Wood Truss/Joist/Purlin

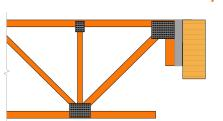


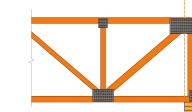
CONTACT G2: <u>specbid@g2connectup.com</u> LEARN MORE: <u>www.g2connectup.com</u>

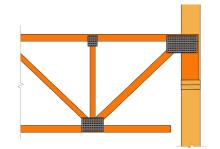
COMMON APPLICATIONS

- Light Commercial Joisted Roof & Mezzanine Systems
- Long-Span Commercial Joisted Roof & Storage Mezzanines
- Long-Span Joisted & Panelized Commercial Roof
- Zone 4 Commercial Panelized Roof Systems, Ultra Long-Span Joisted Systems
- Zone 4 Commercial Panelized Roof Systems, Ultra Long-Span Joisted Systems









MBB Investments, LLC (MBB) owns and licenses the proprietary products and systems represented herein. This includes proprietary testing, engineering analysis and manufacturing details. When combined with lumber design values from the NDS, relevant ANSI & ASTM standards and generally accepted engineering analysis, unique product and system applications are created. These products and systems and their use are protected by FTC intellectual property laws.

G2T[™] SERIES

G2T-42S™

• Depths: 12"-36", Lengths: 8'-42', Profiles: Parallel & Single Taper

G2T-44S™

• **Depths:** 14-40"", **Lengths:** 12'-52', **Profiles:** Parallel & Single Taper

G2T-46S™

• **Depths:** 18"-48", **Lengths:** 20'-52', **Profiles:** Parallel & Single Taper

G2T-44V™

• **Depths:** 20"-60", **Lengths:** 20'-66', **Profiles:** Parallel & Single Taper

G2T-45V™

- **Depths:** 20"-60", **Lengths:** 20'-66', **Profiles:** Parallel & Single Taper
 - COMMERCIAL FLOOR/ROOF VERSATILITY